# 19.12. UNFPA LMA reports app

#### What is it?

Some UNFPA users are periodically required to produce Last Mile Assurance (LMA) reports. These can be time consuming and difficult to produce manually so we've created an app for that!

This app runs on the central server of your mSupply installation and will create a selection of UNFPA formatted LMA reports as spreadsheet files for you; all you have to do is make some selections to define what transactions and stock should be included in the reports.

### Setup

#### Store tags

For the purposes of the LMA reports, mSupply needs to know which of the stores in your datafile are the 'Central store' and which are 'Decentralised stores'. You do this by adding appropriate store tags to the stores:

- 'Central store' must be given the UNFPA\_Central store tag
- 'Decentralised stores' must be given the UNFPA\_decentralised store tag

For details of how to add tags to stores, please see the Store tags page.

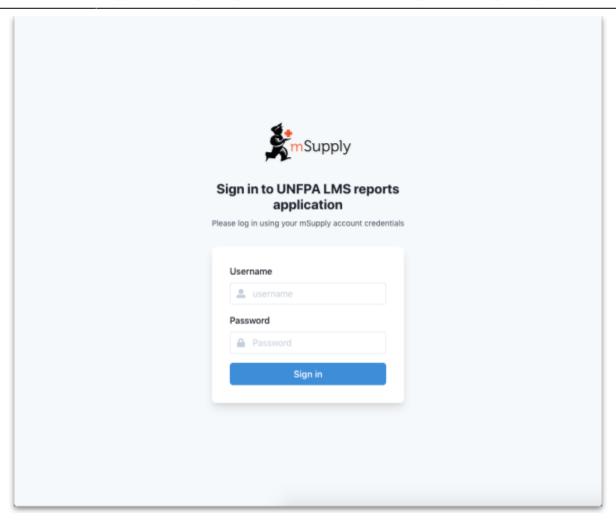
## Using the app

To get to the app, the webserver must be running in mSupply (see the Server tab page for details on that).

In your browser, enter the URL of your server followed by the port the app is running on (if you don't know what this is, ask Sustainable Solutions). It should be something like this:

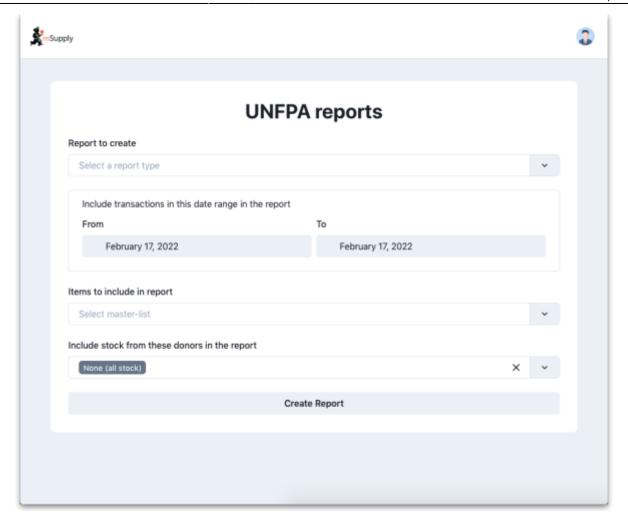
https://example.com:4000

The login window will load which looks like this:



To login enter your mSupply username and password in the **Username** and **Password** fields and click on the **Sign in** button.

After successfully logging in, the report options window will be displayed:

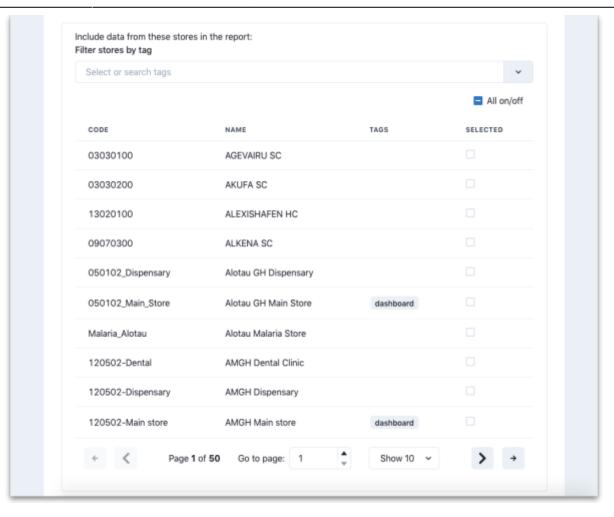


On this window, make your selections to define what will go in your report:

- Report to create drop down list: Select one of the following options:
  - Quarterley review report
  - LMA IP SC Fact Sheet report
  - Stock on date
  - Ledger
- Include transactions in this date range in the report fields: click on the From and To dates to select the dates from calendars. Only transactions with a confirmed date that falls between the From and To dates will be included in the report.
- Items to include in report drop down list: Contains a list of all the master lists in your datafile. Select one to include only items from that master list in the report.
- Include stock from these donors in the report drop down list: You can choose one or more donors if you do then only stock that came from them will be included in the report. You can also choose *None* (the default option), in which case a donor filter will not be applied.

If you select any report in the **Report to create** drop down list *EXCEPT* the **Quarterley review report**, an additional store filter is added to the bottom of the options:

Last update: 2023/11/08



The table shows a list of all the stores in your datafile.

- To make it more manageable you can choose to display only stores with particular tags by selecting them in the **Filter stores by tag** drop down list.
- If there are many stores, you can use the paging controls at the bottom of the window to move through the different pages and choose how many stores to display on each page.

Click on the SELECTED column checkbox to select a store to include in the report. You can click on the **All on/off** checkbox to toggle the *SELECTED* checkbox on and off for all stores on all pages at once. Only transactions and stock from the stores that have a check in the SELECTED checkbox will be included in the report.

When you are happy with your selections, click on the **Create Report** button to create the report. mSupply will tell you the report is being generated and will ask you where to save it or which application to open it with when it is finished. The files generated are .xlsx format spreadsheets.




Some of the reports do a huge amount of work and calculation so can take a long time to run, especially if you have chosen a lot of stores, a lot of items or a long period to be included in the report. So make yourself a good cup of coffee and go do something else

for a while. Better that the computer does all the hard work instead of you, right?

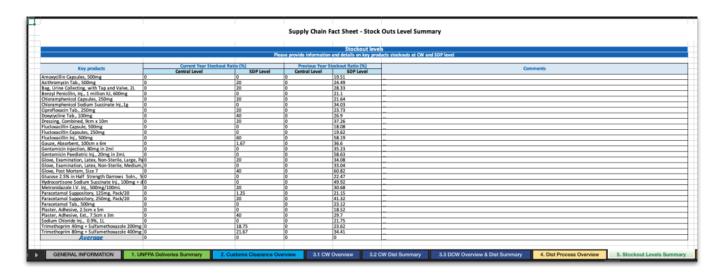


### **Example report outputs**

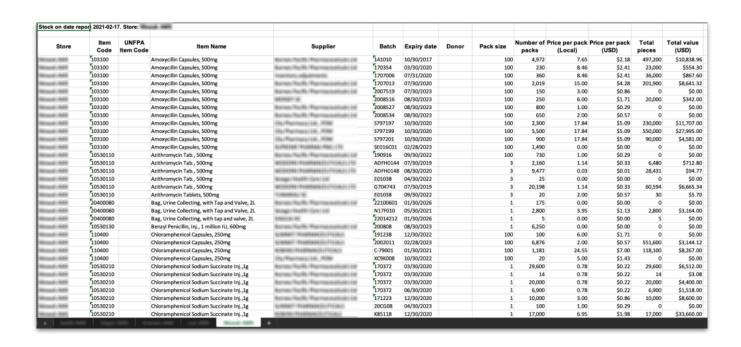
#### **Quarterly review report**



### LMA IP SC Fact Sheet report

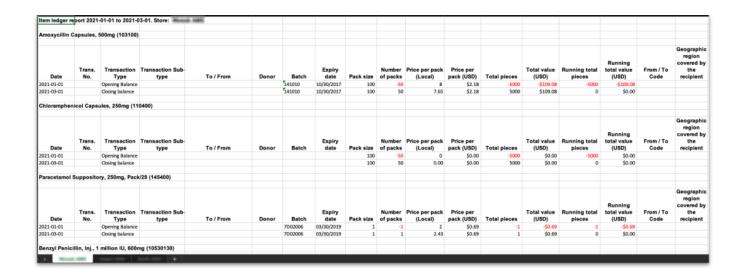


### Stock on date report



Last update: 2023/11/08 22:04

### **Ledger report**



Previous: 19.11. mSupply sync API | Next: 20. Cold Chain Equipment

From:

https://docs.msupply.org.nz/ - mSupply documentation wiki

Permanent link:

https://docs.msupply.org.nz/web\_interface:unfpa\_reports\_app?rev=1699481048

Last update: 2023/11/08 22:04

